

How do you get the 2016 AUCD Conference App?


The AUCD Conference App can be accessed in several ways:

For iPhones and iPads

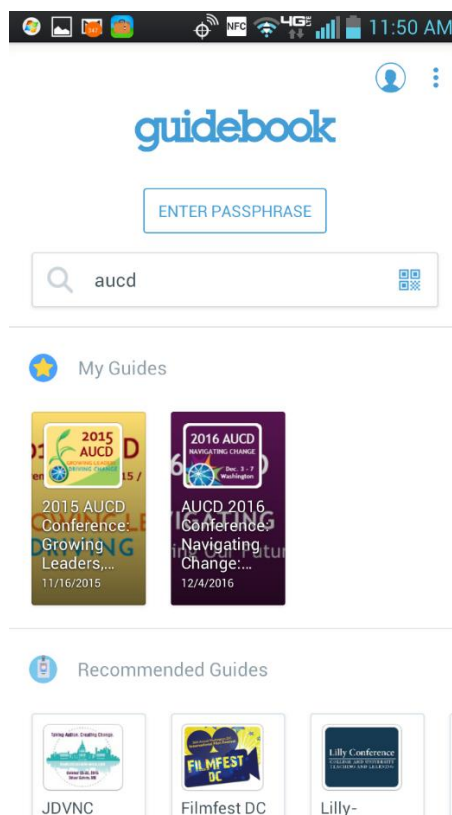
1. Search for “Guidebook” in the Apple App Store.
2. Tap the App Store icon on your phone’s home screen. This will take you to the App Store.
3. Find search feature in App Store and search for “Guidebook”.
4. Guidebook is free. If you tap that button, it transforms into an “Install” button. Tap “Install” to download, install and begin using the program. If you don’t want to install it, just tap somewhere else on the page.
5. Enter the “Guidebook” app by tapping it. Then tap “Download Guides” and search “AUCD 2016 Conference”. Download the app by tapping.
6. “2016 AUCD Conference: Navigating Change: Building Our Future Together” will now show up on your home page inside the “Guidebook” app.

For Androids

1. Search for “Guidebook” in the Play Store.



2. Tap the Play Store icon “Guidebook” on your phone’s screen. This will take you to the Play Store.
3. Find search feature in Play Store and search for “Guidebook”.
4. Guidebook is free. Tap to select it. The details screen will appear, and you can read more about the app, its features and the developer.
5. Tap the **Install** button for installation.
6. Tap **Accept** button to accept the permissions for the app - app will start downloading immediately.
7. After installing Guidebook search for “AUCD”.



Tap “2016 AUCD Conference: Navigating Change: Building Our Future Together” from the search result list and click button “Get this Guide” after that.

8. When you’ve installed 2016 AUCD Conference app, it’ll appear on your home screen of your Android phone.
9. “2016 AUCD Conference” will now show up on you home page inside the guidebook app.



For all **OTHER Mobile Phone** users and for laptops and PC's click on this link:

<https://guidebook.com/guide/80847/>



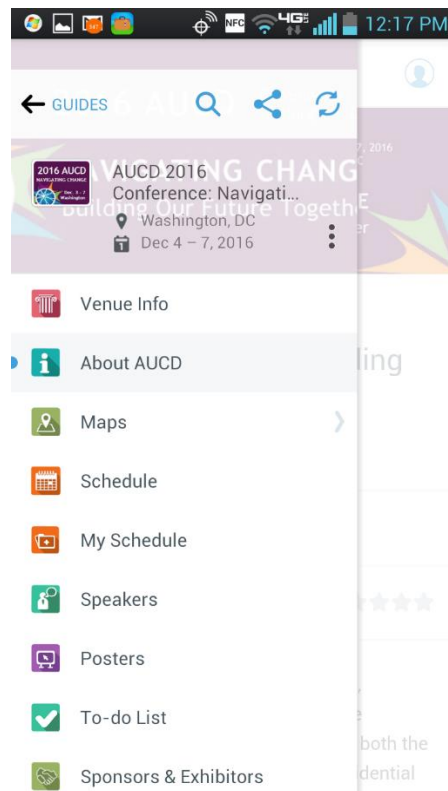
If you need help down load it or anything about, feel free to ask any of the AUCD'S staff either by calling us at the office or at the conference.

App Screenshots

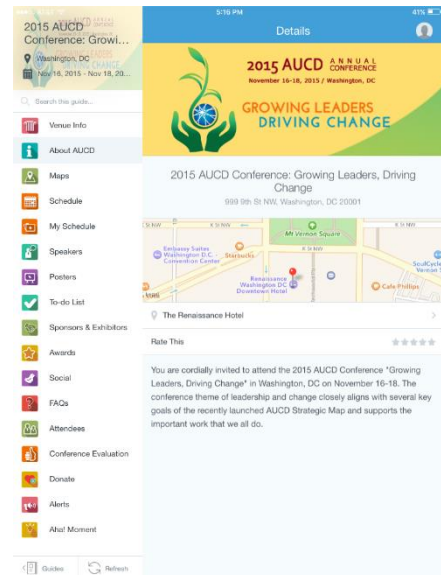
iPhone Screenshot



Android Screenshot



IPad Screenshot



There are 17 icons or links that lead to different information:

- **Venue Info**
 1. Hotel info: talks about the hotel.
 2. Penn Quarter District: talks about the neighborhood.
- **About AUCD:** general information about the conference.
- **Maps**
 1. Maps of the hotel:
 - a. Three hotel levels (Ballroom, Ballroom Lobby and Meeting Room). To go to the next map, tab the arrow to the left or right.
 2. Maps of the area.

- **Schedule:** The conference program day by day.
- **My Schedule:** Your Personal Schedule can go in here. Put in the sessions/meetings/etc. you would like to go to.
To add a session to your schedule, go to the “schedule” button and choose the session you want. Then select “add to my schedule” at the bottom.
- **Speakers:** You can look here for speakers at the conference.
- **Posters:** See which posters will be presented at the poster session (look at the schedule for times of the posters) .
- **To –do:** Make your own “To Do” list.
- **Sponsors & Exhibitors:** A list of Sponsors & Exhibitors- so please visit their booths and thank our sponsors.
- **Awards:** A list of this years’ awardees. Tap on their names, and find out about them.
- **Social:** Different forms of Social Network
 - **Twitter**
 - **YouTube**
 - **Facebook**
 - **Instagram**
 - **Photo Album:** Conference Attendees can post their pictures here and share with everyone else that is using the app.
- **FAQ (Frequent Asked Questions):** Tap on the question that you are wondering about, and find out the answer.
- **Attendees:** A list of everyone who has registered for the conference- You might find a friend/colleague who is attending. Tap on the name and find out information (contact, etc.) about them.
- **Conference Evaluation:** Please fill the evaluation out. It will help us to plan for future conferences.
- **Donate:** this is where you can donate to AUCD.

- **Alerts:** messages from AUCD about what's happening during the conference that's important to know.
- **Interact:** after login into app all attendees can view and post messages about the conference events in real time.